

EXHIBITOR BOOTH MAP TEMPLATE

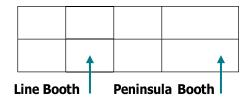
Booth numbers and booth layouts must be provided at the time an order is placed. Please complete this document and submit it as an attachment with your order.

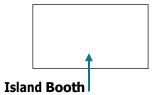
Type of Exhibitor Booths

Line Booth – Booth adjacent to other booths, facing the aisle

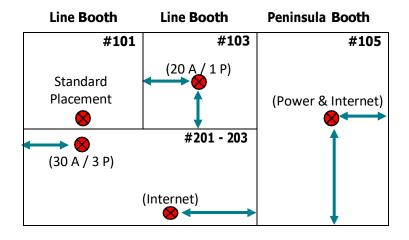
Peninsula Booth - Booth at the end of a row of booths, an "endcap," adjacent to booths behind it

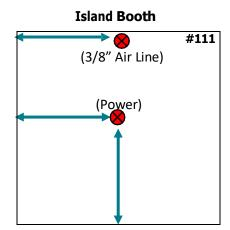
Island Booth – A stand-alone booth, not directly adjacent to other booths





Floor Plan Examples





Exhibitor Floor Plan

Important items to include:

- Mark service locations with measurements (i.e. electrical, mechanical, IT services)
- Indicate adjacent booth numbers and/or aisles
- Indicate your booth dimensions (ie. 10 x 20 diagram below)

Please note: If floorplan is not provided, services will be placed in the center-rear of your booth.



EXHIBITOR BOOTH MAP TEMPLATE

Event Name	e:														
Event Dates	5:														
Exhibiting C	ompar	ıy:													
Booth #:						В	Booth Dimensions:						X		
Phone:															
E-Mail:															
				Adj	acer	nt Bo	oth	#							
Adjacent Booth #															Adjacent Booth #
															BOOLII #
														_	

Adjacent Booth #_____